











Acknowledgments

Blake Bensman, Sustainability Manager, Dining Services and HRL Kyle Brolis, Assistant Farm Manager (former)
Mike Evans, Director; SPES
Ted Faulkner, Director, Dining Services
Brandon Hendricks, Associate Director, Dining Services
John James, UHC Facilities Manager, SPES
Tom Kuhar, Professor, Entomology
Anthony Purcell, Assistant Director for Southgate, Dining Services
Brooks Saville, Kentland Farm Agricultural Manager, CALS
Susan Sumner, Associate Dean of Academic Programs, CALS
Homefield Farm summer crew, Dining Services
Sustainable Agriculture Practicum students

Photographs courtesy of Victoria Boatwright, Darren Van Dyke, and Alex Hessler.

For more information, please contact:

Alex Hessler

Director, Homefield Farm Instructor, SPES

306-B Saunders Hall (0327) 490 West Campus Drive Blacksburg, VA 24061

hessler@vt.edu (540) 231-0834

Blake Bensman


Sustainability Manager, Dining Services & Housing and Residence Life

201 Owens Hall (223) 150 Kent Street Blacksburg, VA 24061

bensman@vt.edu (540) 231-3064

Table of Contents

Executive Summary 1 Crop Production and Value. 2 Operating Expenses. 2 Student Engagement. 3 On-campus Farm Stand. 5 Public Engagement. 6 On-farm Research. 6 Appendix Crop Production and Value 8 Expenses: .11 Expenses: Fuel .13 Summer Produce Request .14 Fall Produce Request .15 Field Map. .16	Executive Summary							1
Student Engagement 3 On-campus Farm Stand 5 Public Engagement 6 On-farm Research 6 Appendix Crop Production and Value 8 Expenses: .11 Expenses: Fuel .13 Summer Produce Request .14 Fall Produce Request .15 Field Map .16	Crop Production and Value							2
Student Engagement 3 On-campus Farm Stand 5 Public Engagement 6 On-farm Research 6 Appendix Crop Production and Value 8 Expenses: .11 Expenses: Fuel 13 Summer Produce Request 14 Fall Produce Request 15 Field Map 16	Operating Expenses							2
Public Engagement 6 On-farm Research 6 Appendix Crop Production and Value 8 Expenses: 11 Expenses: Fuel 13 Summer Produce Request 14 Fall Produce Request 15 Field Map. 16	Student Engagement							3
Public Engagement 6 On-farm Research 6 Appendix Crop Production and Value 8 Expenses: 11 Expenses: Fuel 13 Summer Produce Request 14 Fall Produce Request 15 Field Map. 16	On-campus Farm Stand							5
On-farm Research. 6 Appendix Crop Production and Value 8 Expenses: 11 Expenses: Fuel 13 Summer Produce Request. 14 Fall Produce Request 15 Field Map. 16	Public Engagement							6
Crop Production and Value	On-farm Research							6
Summer Produce Request	• •							0
Summer Produce Request	Expanses		• •	• •	•	•		0
Summer Produce Request	Expenses Fuel	1	٠.		•		•	II 19
Fall Produce Request	Common Doods of Demonstrate	• •	• •	• •	•	•	• • •	. IJ
Field Map16	Summer Produce Request	• • •	• • •	• •	• • •	• •	• • • •	14 25
·	Fall Produce Request	• • • •	••••	•••	•••	• • • •	••••	15
	Field Map	•••	••••	•••	• • • •	•••	• • • • •	Îb̈́



Executive Summary

A Year in Review

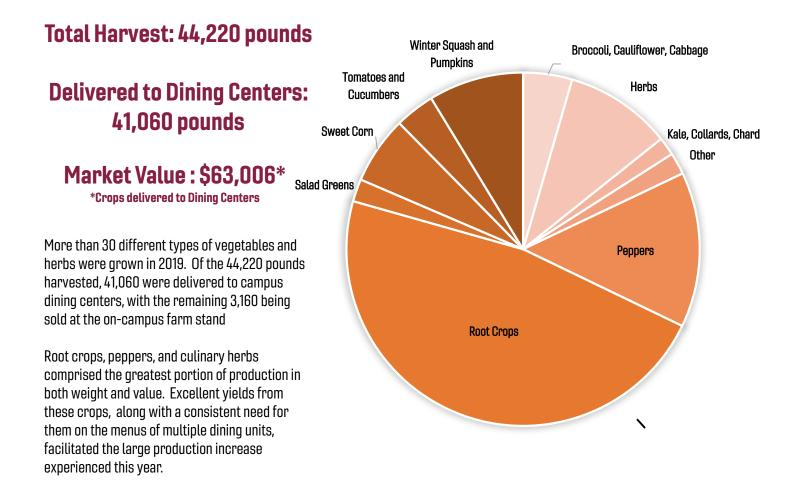
Homefield Farm is six-acre certified organic vegetable farm located at Kentland Research Farm that provides experiential learning opportunities in sustainable agriculture and grows fresh produce for Virginia Tech Dining Services. The farm is operated collaboratively by Virginia Tech Dining Services, the School of Plant and Environmental Sciences, and the College of Agriculture and Natural Resources. Homefield has hosted the Sustainable Agriculture Practicum, a hands-on course in organic vegetable production, since 2014. Twenty-two students enrolled in the course in the spring and fall of 2019. Three students were hired to work on the farm during summer break. Assistant farm manager Kyle Brolis, who joined the Homefield Farm team in 2018 and was instrumental to it's success, departed in August to pursue an exciting opportunity at another farm.

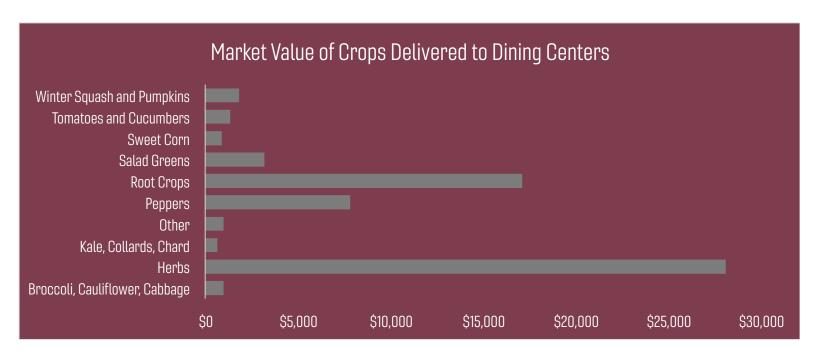
In 2019, Homefield provided 41, 060 pounds of produce, valued at \$63,000, to campus dining centers.. Total operating costs, excluding labor, were \$28,450. The farm maintained it's USDA Organic Certification, and passed a USDA Good Agricultural Practices (GAP) food safety audit.

Homefield Farm put on a weekly on-campus farm stand for ten weeks during the 2019 fall semester. A hands-on course, the Farm Market Field Study, was developed and implemented to engage Virginia Tech students in the management and operation of the farm stand. Seven students oversaw the set-up and operation of the stand, and collaborated with faculty from multiple departments to explore marketing and business management as it related to the farm stand. Farm stand sales totaled \$6,434 from 3,160 pounds of produce.



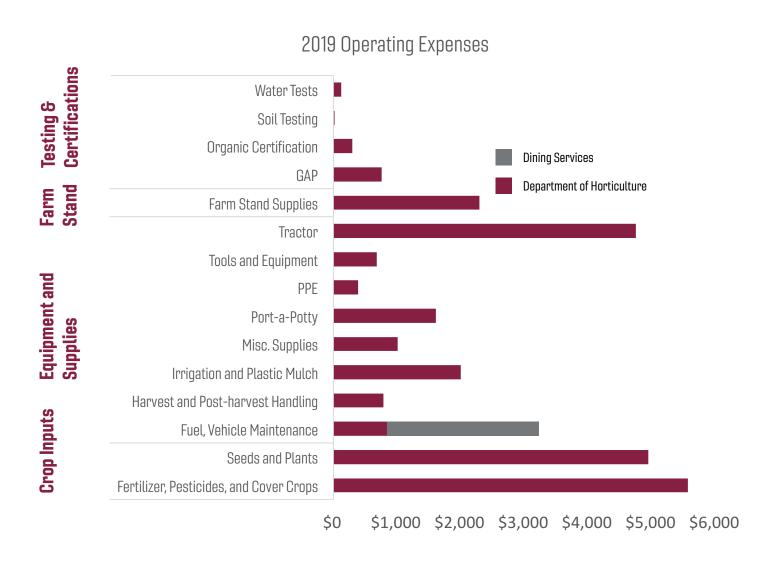
Crop Production and Value





Operating Expenses

2019 operating costs for Homefield Farm totaled \$28,450. Dining Services contributed \$26,065 (92%), and the School of Plant and Environmental Sciences contributed \$2,384 (8%). \$4,750 (17%) of operating costs are attributed to the purchase of a used tractor. A detailed expense report can be found in the appendix.



Student Engagement

Sustainable Agriculture Practicum

In 2019, twenty-two students participated in the Sustainable Agriculture Practicum, the hands-on course in organic vegetable production that takes place at Homefield Farm and the Urban Horticulture Center.



Sustainable Agriculture Practicum students proudly display their harvest of sunflowers destined for the on-campus farm stand.

Student Summer Crew

During summer break, a three-person student crew is hired to work at Homefield Farm. These students are responsible for harvesting crops that are frozen and preserved for use during the semester. They also plant and tend many of the crops that are harvested in the fall when students return to campus.



The summer farm crew harvests parsley that will be made into chimichurri by the staff at Dietrick Dining Center

On-campus Farm Stand

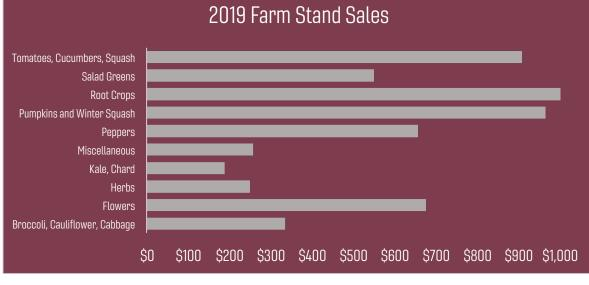
The on-campus farm stand provides Hokie students and employees the opportunity to enjoy and share Homefield Farm produce in their own kitchens. First piloted in 2018, the farm stand was open business for three hours on Tuesdays for ten weeks during the fall semester. The location, time, and ability to accept meal plan money made the farm stand accessible and convenient to busy students eager for fresh, organic produce. The farm stand was operated by seven students enrolled in the Farm Market Field Study, taught by farm manager Alex Hessler.



Total Sales

Value: \$6,343 Weight: 3,160 Lb.

Detailed crop sales available in the appendix



Public Engagement

Tours and Events

- Ut Prosim Society tour; April 26.
- Old Guard Reunion tour; May 23.
- CALS Alumni Reunion tour; June 6.
- Dining Services Culinary Camp tour; June 25.
- Governors School for Agriculture tour; July 16.
- Junior Master Gardeners tour; July 18.
- Hill City Master Gardeners tour; Aug. 15.
- Twilight Farm Tour, Virginia Cooperative Extension; Aug. 22.
- An Evening at Kentland Farm meal and tour; Sept 9.
- Introduction to Civic Agriculture tour; Sept. 20th.







Hokie families tour Homefield Farm before enjoying a farm-to-table dinner prepared with Homefield Farm produce at An Evening At Kentland Farm during Parents Weekend.

On-Farm Research

Basil is an important crop at Homefield Farm: more than 1800 pounds of it were produced in 2019 to be turned into pesto an served in campus dining centers all year long. In 2019, farm manager Alex Hessler collaborated with Virginia Tech plant Pathologist Dr. Mary Anne Hansen to evaluate four new varieties of basil with purported resistance to basil downy mildew, a fungal disease that attacks basil leaves and reduces quality and yield. The evaluation found that, compared to standard non-resistant varieties, the new varieties yield up to twice as much over the course of the summer.

A more detailed discussion of the project can be found in a video produced by Virginia Cooperative Extension, available at the following link: https://www.youtube.com/watch?v=iIOX1IIjvjc



Crop Production and Value

Below is the total yield and market value of crops grown at Homefield Farm and delivered to dining centers. Market value was assigned to each crop based on typical prices charged by Produce Source Partners (PSP), Virginia Tech's contract produce supplier. Pricing for local produce was used when available. For items not available locally, national pricing was used.

Crop	Crop Category	Weight (pounds)	Price per Pound	Value
Arugula	Salad Greens	86.5	\$3.50	\$302.75
Asparagus	Other	93	\$2.25	\$209.25
Basil	Herbs	1834.75	\$7.00	\$12,843.25
Beets	Root Crops	1367	\$1.00	\$1,367.00
Braising Greens	Kale, Collards, Chard	85	\$2.00	\$170.00
Broccoli	Broccoli, Cauliflower, Cabbage	238.35	\$0.63	\$150.16
Cabbage, Green	Broccoli, Cauliflower, Cabbage	719	\$0.25	\$179.75
Cabbage, Napa	Broccoli, Cauliflower, Cabbage	842	\$0.75	\$631.50
Carrots	Root Crops	3546	\$1.50	\$5,319.00
Cauliflower	Broccoli, Cauliflower, Cabbage	43.5	\$0.88	\$38.28
Cilantro	Herbs	898.1	\$7.00	\$6,286.70
Cucumbers	Tomatoes and Cucumbers	172.6	\$1.00	\$172.60
Decorative Gourd	Winter Squash and Pumpkins	173	\$0.80	\$138.40
Dill	Herbs	28.2	\$7.00	\$197.40
Green Beans	Other	103	\$1.00	\$103.00
Kale	Kale, Collards, Chard	260.4	\$0.72	\$187.49
Kohlrabi	Root Crops	374.8	\$0.75	\$281.10
Lettuce Head	Salad Greens	147.75	\$1.00	\$147.75
Lettuce Mix	Salad Greens	188.5	\$2.20	\$414.70
Onion	Root Crops	1266.8	\$0.75	\$950.10
Parsley	Herbs	1255	\$7.00	\$8,785.00
Parsnips	Root Crops	12.8	\$1.50	\$19.20
Pepper, Green Bell	Peppers	50.8	\$0.76	\$38.61
Pepper, Jalapeno	Peppers	49.75	\$1.05	\$52.24
Pepper, Poblano	Peppers	475.7	\$1.45	\$689.77
Pepper, Red	Peppers	4933	\$1.34	\$6,610.22
Pepper, Thai Chili	Peppers	26.89	\$1.50	\$40.34
Pepper, Yellow	Peppers	297	\$1.34	\$397.98
Potato, Purple	Root Crops	2236	\$1.25	\$2,795.00
Potato, Red	Root Crops	1691	\$1.25	\$2,113.75
Potato, White	Root Crops	1000	\$0.39	\$390.00
Power Greens	Salad Greens	391	\$5.83	\$2,279.53
Pumpkin, Decorative	Winter Squash and Pumpkins	622	\$0.50	\$311.00
Pumpkin, Pie	Winter Squash and Pumpkins	66	\$0.50	\$33.00

Crop Production and Value:

Continued from previous page

•		i i		<u> </u>
Radishes	Root Crops	125.5	\$1.50	\$188.25
Rhubarb	Other		\$2.00	\$464.00
Spinach	Salad Greens	33	\$1.80	\$59.40
Squash, Yellow	Other	105.3	\$0.80	\$84.24
Sweet Corn	Sweet Corn	2544	\$0.35	\$890.40
Sweet Potato	Root Crops	5730.4	\$0.36	\$2,062.94
Sweet Potato, D2	Root Crops	1365	\$0.45	\$614.25
Sweet Potato, Fingerling	Root Crops	505	\$1.50	\$757.50
Swiss Chard	Kale, Collards, Chard	343.75	\$0.90	\$309.38
Tomato, Beefsteak	Tomatoes and Cucumbers	128.5	\$1.28	\$164.48
Tomato, Cherry	Tomatoes and Cucumbers	56	\$4.00	\$224.00
Tomato, Roma	Tomatoes and Cucumbers	1142	\$0.70	\$799.40
Turnip, Salad	Root Crops	173.7	\$1.50	\$260.55
Watermelon	Other	175	\$0.20	\$35.00
Winter Squash, Acorn	Winter Squash and Pumpkins	207.9	\$0.50	\$103.95
Winter Squash, Buttercup	Winter Squash and Pumpkins	127.4	\$0.50	\$63.70
Winter Squash, Butternut	Winter Squash and Pumpkins	1776.6	\$0.50	\$888.30
Winter Squash, Delicata	Winter Squash and Pumpkins	156	\$0.50	\$78.00
Winter Squash, Red Kuri	Winter Squash and Pumpkins	445.3	\$0.50	\$222.65
Zucchini	Other	112.74	\$0.80	\$90.19
Total		41060.28	· · · · · · · · · · · · · · · · · · ·	63006.385

Farm Stand Sales

Crop	Sales	Weight
Arugula	67	10.5
Basil	78.5	9.25
Beets	174.5	107
Broccoli	237.5	90.65
Cabbage, Green	33	24
Cabbage, Napa	46	70
Carrots	464	238
Cauliflower	18.75	7.5
Cilantro	120	15
Cucumbers	66.8	33.4
Dill	52	6.5
Kale	156.5	49.5
Kohlrabi	57.75	16.8
Lettuce Head	42	14.25
Lettuce Mix	52	6.5
Miscellaneous	158	158
Onions	204.2	176.2
Parsnips	7.2	7.2
Pepper, Green Bell	33	7.2
Pepper, Jalapeno	64.5	6.45
Pepper, Poblano	91.5	18.3
Pepper, Red	225.25	53.5
Pepper, Thai Chili	48.2	2.41
Pepper, Whoe Plant	25	1
Peppers, Red	170	42.5
Potato, Red	237	146
Power Greens	222	29
Pumpkins and Gourds	419	670
Radishes	62	15.5
Scallions	45	15
Spinach	168	21
Squash, Yellow	44.8	5.6
Sunflower	677	63.25
Sweet Corn	42	42
Sweet Potato	287.9	204.6
Swiss Chard	33	11.25

Crop	Sales	Weight
Tomato, Beefsteak	282	94
Tomato, Cherry	346.5	56.5
Tomato, Roma	90	58
Turnip, Salad	10.6	5.3
Watermelon	58	177
Winter Squash, Acorn	57.15	38.1
Winter Squash, Buttercup	122.4	81.6
Winter Squash, Butternut	168.75	110.4
Winter Squash, Delicata	105	70
Winter Squash, Red Kuri	94.05	62.7
Zucchini	78.4	11.76
Total	6343.7	3160.17

Expenses

Cotogony	Sub-Category	Vendor	Jan	Feb	March	April	May	June	July	Aug	Sept	Oct	Nov	Dec	Grand	Purchaser
Category	Fertilizer,	Aguan.	Uali	Len	Martin	Арп	inay	Julie	July	Aug	Jehr	UUL	INUV	Dec	1061	ruiviiasei
		Seven Springs Farm														
Crop Inputs	Cover Crops	Organic Farming		247		0	4736			0		585			\$5,568.00	Dining
Crop Inputs	Seeds and Plants	Fedco Seeds		L41	0	1616.25	4/00			- 0		000			\$1,616.25	
Crop Inputs	Seeds and Plants	Harris Seeds			0	69.64			51.94						\$121.58	
огор шрию	Jeeus and I tanto	High Mowing			0	00.04			01.04						Ų121.00	Dilling
Crop Inputs	Seeds and Plants	Organic Seeds					0								\$-	Dining
огор шраш	occus una rumo	Johnny's Selected					U								Ÿ	Dilling
Crop Inputs	Seeds and Plants	Seeds	177.2	0	0	1811.81	45.06	47.84	469.88	74.85		0	73		\$2,699.64	Dining
Crop Inputs		Jones Family Farms	177.12		0	1011.01	10.00	198	100.00	71.00			,,,		\$198.00	
Crop Inputs	Seeds and Plants	Seedway LLC			0	307.88		100							\$307.88	
Equipment	COCCO UNA FRANCE	Reimbursement:				007.00									Ç007.00	Dining
and Supplies	Fuel	Kentland Farm												273.01	\$273.01	Dining
Equipment	Fuel, Vehicle														4 =10.01	
and Supplies		Fleet Services													\$566.50	Dining
Equipment	Fuel, Vehicle															
and Supplies		M&M Tire							2383.93						\$2,383.93	SPES
Equipment		Clark Food Service														
	harvest Handling	Equipment								69.98					\$69.98	Dining
	,	PURAQUA														
Equipment	Harvest and Post-	PRODUCTS INC AS														
and Supplies	harvest Handling	0819								107.91					\$107.91	Dining
Equipment	Harvest and Post-															
and Supplies	harvest Handling	Uline Inc							208.5	261.89		0	139.5		\$609.89	Dining
		BERRY HILL														
Equipment	Irrigation and	IRRIGATION AS														
and Supplies	Plastic Mulch	1015										217.9			\$217.90	Dining
		BERRY HILL														
Equipment	Irrigation and	IRRIGATION AS														
and Supplies		1115											-6.97		\$(6.97)	Dining
Equipment	Irrigation and	Berry Hill Irrigation,														
and Supplies	Plastic Mulch	Inc.							1788.74						\$1,788.74	Dining
Equipment		Blacksburg True														
and Supplies	Misc. Supplies	Value Hardware				24.96				67.99			33.98		\$126.93	Dining
Equipment		Puckett				,,,,,									A	5
and Supplies	Misc. Supplies	Greenhouses LLC			0	492.6									\$492.60	Dining
Equipment	Mina Cumplina	Rain-Flo Irrigation					_	007.5							0007.50	Dinina
and Supplies	Misc. Supplies	LLC Dimal Organia					0	207.5							\$207.50	Dining
Equipment	Mina Cumplina	Rimol Greenhouse		180.66											\$180.66	Dining
and Supplies	Misc. Supplies	Systems Inc		100.00											\$100.00	Dining
Equipment and Supplies	Port-a-Potty	Tidy Services					214		398	199	199	199	199	199	\$1,607.00	Dining
Equipment	runt-a-MUNUY	Tiuy Services					<u> </u>			133	133	וטט	เซฮ	וטט	1,00/.00/.00	Dining
and Supplies	PPE	Gempler's Inc							0	390.81					\$390.81	Dining
այս օսրինեն	ITL	GIH							"	000.01					, VOUO.01	Dillilly
Equipment	Tools and	GLOBALINDUSTRIAL														
and Supplies		EQ AS 0916									176.14				\$176.14	Dining
Equipment	Tools and	_4 00.0									170.14				Ç170.14	Dinning
and Supplies		W W Grainger Inc							378.73			127.4			\$506.13	Dining
Equipment	Equipmont	Reimbursement:							270.70						Ç000.10	Ziiiiig
and Supplies	Tractor	Kentland Farm					143.01								\$143.01	Dining
Equipment		Reimbursement:													\$.10.01	29
and Supplies	Tractor	Kentland Farm						4607.55							\$4,607.55	Dining
				+	-	-		1	-		-	-	-	-	+ -,,	9

Farm Stand

899.79 *Continued on nexet page* Dining

Homefield Farm 2019 | \$756.00 Dining

Testing and Quality Certification
Certification
Testing and -

Equipment Rimol Greenhouse and Supplies Equipment and Supplies Equipment and Supple spendix

and Supplies

Certification

390.81

176.14

\$1,607.00

\$207.50

\$180.66

\$176.14

\$756.00

Dining

Dining

טווווווע

Dining

Dining

\$390.81 Dining

Equipment and Supplies penses Continued from previous page 180.66

378.73

\$506.13 Dining

Category	Sub-Category	Vendor	Jan	Feb	March	April	May	June	July	Aug	Sept	Oct	Nov	Dec		Purchase
arm Stand	Farm Stand	Amazon.com							193.98	98.58	615.61				\$908.17 \$483.96	Dinin
arm Stand	Farm Stand	DISPLAYS2GO Lowe's Home								0	483.96				\$483.90	Dinin
eom i Stanta	Se Eds man Stand ants					1616.25				0		899.79			\$\$ 898.2 9	Dinin
jeophapansi jeophingpansi	Seeds and Plants	Virginia Department				69.64						000.70			\$121.58	Dinin
ertification	GAP	of Agriculture		756		00.01									\$756.00	Dinin
espi ngpand		Quality Certification													\$-	Dinin
Certification	Certification	John Sery is elected					0	300							\$300.00	Dinin
cespi ngpansl	Seeds and Plants					1811.81	45.06		469.88						\$2,699.64	Dinin
Deophination	Se So Sil Area timents	Jānetiranfi SpitaSins				16									\$\$96.00	
Postification	Seeds and Plants Water Tests					307.88								125	\$307.88 \$125.00	Dining Dining
antification	•	ReiMMMksellent:												273.01	-	
nd Supplies quipment														2/3.01	\$273.01	Dining
nd Supplies															\$566.50	Dinin
quipment															φυσυ.συ	Dillilli
nd Supplies									2383.93						\$2,383.93	SPE
		Clark Food Service														
nd Supplies	harvest Handling									69.98					\$69.98	Dining
		PRODUCTS INC AS								107.01					0107.01	D: :
	harvest Handling									107.91					\$107.91	Dining
	Harvest and Post- harvest Handling								208.5	261.89					\$609.89	Dinin
ւս օսբբազջ	narvest nanuting								200.5	201.08					\$008.08	Dining
quipment		IRRIGATION AS														
nd Supplies		mada mon a													\$217.90	Dining
																-
quipment		IRRIGATION AS														
nd Supplies															\$(6.97)	Dining
quipment		Berry Hill Irrigation,							.====						A	
nd Supplies		Dia alsahaan Taasa							1788.74						\$1,788.74	Dining
quipment nd Supplies		Blacksburg True				24.96							33.98		\$126.93	Dinin
nu supphes quipment						24.90							33.80		\$120.83	Dining
nd Supplies		Greenhouses LLC				492.6									\$492.60	Dining
quipment		Rain Flo Irrigation				.02.0									ψ.02.00	J
nd Supplies															\$207.50	Dining
quipment		Rimol Greenhouse														
nd Supplies				180.66											\$180.66	Dining
quipment																
nd Supplies															\$1,607.00	Dining
quipment										000.01					<u> </u>	Dimina
nd Supplies										390.81					\$390.81	Dining
quipment		GLOBALINDUSTRIAL														
nd Supplies		ULUDALINDUJINIAL									176.14				\$176.14	Dining
quipment															*	
 nd Supplies		W W Grainger Inc							378.73						\$506.13	Dinin
quipment		Reimbursement:														
nd Supplies							143.01								\$143.01	Dinin
quipment		Reimbursement:						, 007 55							A. 007.FF	5
nd Supplies								4607.55		00.50	015 01				\$4,607.55	
arm Stand arm Stand									193.98	98.58	615.61 483.96				\$908.17 \$483.96	
JIIII JIAIIU											403.80	Ц	omefield	Farm 20		Dining
arm Stand												899.79	omonotu	ı uı III ZU	\$899.79	Dining
esting and		Virginia Department										550.70			Ç000.70	Dimili
Partification		ga 2 opar anone													<u> </u>	Dining

Expenses: Fuel

Vehicle	Date	Gallon	s Cost	t
Van		11/6/18	27.47	\$59.88
Van		9/20/18	20.02	\$47.45
Van		8/2/18	24.37	\$57.76
Van		7/2/18	24.12	\$53.79
Van		5/23/18	24.79	\$61.48
Van		4/27/18	26.16	\$62.26
Van		3/20/18	27.64	\$60.53
Van		1/26/18	23.01	\$52.23
Truck		12/7/18	7.14	\$13.28
Truck		10/17/18	12.24	\$28.15
Truck		8/21/18	12.49	\$28.48
Truck		7/9/18	14.1	\$33.42
Truck		5/30/18	14.89	\$37.47
			Total	\$596.18

Summer Produce Request (for processing)

OWENS				
ITEM	NAME	ORDER THIS WEEK LB	STANDARD LB	DELIVERY DATE
1353	KF RHUBARB		125	
1309	KF GREEN BEANS		100	
1237	KF TOMATO ROMA		500	
1332	KF BASIL		500	
1284	KF CILANTRO		100	
1285			200	
1289			150	
1287	KF OREGANO		50	
1290			35	
WEM				
ITEM	NAME	ORDER THIS WEEK LB	STANDARD LB	DELIVERY DATE
1332	KF BASIL		80	
1285	KF PARSLEY		80	
1284	KF CILANTRO		80	
D2				
ITEM	NAME	ORDER THIS WEEK LB	STANDARD LB	DELIVERY DATE
FRESH USE				
1285	KF PARSLEY		800	
1284	KF CILANTRO		800	
PROCESSING				
1149	KF CORN SHUCKED		150	Orientation: July 4 - Aug 1
1184	KF LETTUCE MIX		50	Orientation: July 4 - Aug 1
1294	KF CARROTS SLICED		20	Orientation: July 4 - Aug 1
1284	KF CILANTRO		30	Orientation: July 4 - Aug 1
1285	KF PARSLEY		10	Orientation: July 4 - Aug 1
1183	KF KALE		75	Orientation: July 4 - Aug 1
	KF POTATO PURPLE			
1364	QUARTERED		50	Orientation: July 4 - Aug 1
	KF POTATO RED			
1366	QUARTERED		50	Orientation: July 4 - Aug 1
TURNER				
ITEM	NAME	ORDER THIS WEEK LB	STANDARD LB	DELIVERY DATE
1332	KF BASIL		725	June
1284	KF CILANTRO		50	June
1285	KF PARSLEY		50	June
1149	KF CORN SHUCKED		640	
1237		300	·	Friday
1353			125	June
1003	KF ASPARAGUS		-	
1183	KF KALE		6,000	

Fall Produce Request

UNIT: OWENS					
ITEM	NAME	ORDER THIS WEEK LB	STANDARD LB	DELIVERY DATE	NOTES
138	1 KF ARUGULA		10	Sun	
1178	KF CABBAGE GREEN		20	Sun	
1183	KF KALE		20	Sun	
118	KF LETTUCE MIX		10	Sun	
120	KF POWER GREENS MIX		10	Sun	
137	KF SPINACH		10	Sun	
134	KF SWISS CHARD		40	Sun	
123	7 KF TOMATO ROMA		20	Sun	
1199	KF POTATO PURPLE		80	Monday	Alternate with others
136	1 KF POTATO RED		80	Monday	Alternate with others
136			80	Monday	Alternate with others
118			10	Monday	
1181			10	Monday	
122			80	Monday	Alternate with others
128			40	Thursday	7.11.01.11.01.01.0
1179			40	Thursday	
1181			20	Thursday	
114			40	Friday	
133			10	Friday	
1340			10	Friday	
134			10	Friday	
133			10	Friday	
127			20	Friday	
1280			40	Friday	
128			20	Friday	
WEM					
ITEM	NAME	ORDER THIS WEEK LB	STANDARD LB	DELIVERY DATE	NOTES
120	KF POWER GREENS MIX		35	Sunday	Sample required
137			35	Sunday	Sample required
138	KF BEETS PEELED/CHOPPED		40	Monday	
129	KF CAULIFLOWER FLORETS		50	Monday	
120	KF POWER GREENS MIX		35	Monday	Sample required
137	KF SPINACH		35	Wednesday	Sample required
129			50	Wednesday	
128			80	Thursday	
1280			-	Friday	For LTO
128			_	Friday	For LTO

Fall Produce Request

Continued from previous page

UNIT: D2					
ITEM	NAME	ORDER THIS WEEK LB	STANDARD LB	DELIVERY DATE	NOTES
1278	PUMPKIN/GOURD			Sunday	
1183	KF KALE		40	Sunday	Rotate with Chard
1343	KF SWISS CHARD		40	Sunday	Rotate with Kale
1203	KF POWER GREENS MIX		25	Sunday	
1284	KF CILANTRO		30	Monday	
1294	KF CARROTS SLICED		40	Monday	
1364	KF POTATO PURPLE QUARTERED		100	Monday	Rotate with others
1366	KF POTATO RED QUARTERED		100	Monday	Rotate with others
1367	·		100		Rotate with others
1329	KF BUTTERNUT PEELED/CUBED		20	Monday*	Every other week
1223	KF SWEET POTATO		200	-	,
1329	KF BUTTERNUT PEELED/CUBED		20	Tuesday*	Every other week
1329	KF BUTTERNUT PEELED/CUBED		20	Wednesday*	Every other week
1203			25	Wednesday	,
1364			100	Wednesday	Rotate with others
1366	·		100	-	Rotate with others
1367	·		100	-	Rotate with others
1180	·		20	Thursday	Notato mar ouror o
1329			20	Thursday*	Every other week
TURNER					
ITEM	NAME	ORDER THIS WEEK LB	STANDARD LB	DELIVERY DATE	NOTES
1388	KF NAPA CABBAGE SLICED		200	Sunday	
1375	KF BRAISING GREENS		80	Sunday	
1203	KF POWER GREENS MIX		30	Sunday	
1376	KF SPINACH		20	Sunday	
1237	KF TOMATO ROMA		400	Sunday	
1199	LE DOTLEO DUDDI E		100		
	KF POTATO PURPLE		160		
1361			160	Monday	
	KF POTATO RED		160 160	Monday Monday	
1363	KF POTATO RED KF POTATO WHITE		160 160 160	Monday Monday Monday	
1363 1187	KF POTATO RED KF POTATO WHITE KF PEPPER POBLANO		160 160 160 20	Monday Monday Monday Monday	
1363 1187 1376	KF POTATO RED KF POTATO WHITE KF PEPPER POBLANO KF SPINACH		160 160 160 20 20	Monday Monday Monday Monday Monday	
1363 1187 1376 1325	KF POTATO RED KF POTATO WHITE KF PEPPER POBLANO KF SPINACH KF SWEET POTATOES PEELED		160 160 160 20 20 300	Monday Monday Monday Monday Monday Monday	
1363 1187 1376 1325 1376	KF POTATO RED KF POTATO WHITE KF PEPPER POBLANO KF SPINACH KF SWEET POTATOES PEELED KF SPINACH		160 160 160 20 20 300 20	Monday Monday Monday Monday Monday Monday Tuesday	
1363 1187 1376 1325 1376 1203	KF POTATO RED KF POTATO WHITE KF PEPPER POBLANO KF SPINACH KF SWEET POTATOES PEELED KF SPINACH KF POWER GREENS MIX		160 160 160 20 20 300 20 300	Monday Monday Monday Monday Monday Monday Tuesday Wednesday	
1363 1187 1376 1325 1376 1203	KF POTATO RED KF POTATO WHITE KF PEPPER POBLANO KF SPINACH KF SWEET POTATOES PEELED KF SPINACH KF POWER GREENS MIX KF SPINACH		160 160 160 20 20 300 20 300 20	Monday Monday Monday Monday Monday Monday Tuesday Wednesday Wednesday	
1363 1187 1376 1325 1376 1203 1376 1376	KF POTATO RED KF POTATO WHITE KF PEPPER POBLANO KF SPINACH KF SWEET POTATOES PEELED KF SPINACH KF POWER GREENS MIX KF SPINACH KF APPLES		160 160 160 20 20 300 20 30 20 40	Monday Monday Monday Monday Monday Monday Tuesday Wednesday Wednesday Thursday	
1363 1187 1376 1325 1376 1203 1376 1376 1179	KF POTATO RED KF POTATO WHITE KF PEPPER POBLANO KF SPINACH KF SWEET POTATOES PEELED KF SPINACH KF POWER GREENS MIX KF SPINACH KF APPLES KF CARROTS		160 160 160 20 20 300 20 30 20 40	Monday Monday Monday Monday Monday Monday Tuesday Wednesday Wednesday Thursday Thursday	
1363 1187 1376 1325 1376 1203 1376 1376 1179	KF POTATO RED KF POTATO WHITE KF PEPPER POBLANO KF SPINACH KF SWEET POTATOES PEELED KF SPINACH KF POWER GREENS MIX KF SPINACH KF APPLES KF CARROTS KF SPINACH		160 160 160 20 20 300 20 30 20 40 20	Monday Monday Monday Monday Monday Monday Tuesday Wednesday Wednesday Thursday Thursday Thursday	
1363 1187 1376 1325 1376 1203 1376 1376 1179 1283 1143	KF POTATO RED KF POTATO WHITE KF PEPPER POBLANO KF SPINACH KF SWEET POTATOES PEELED KF SPINACH KF POWER GREENS MIX KF SPINACH KF APPLES KF CARROTS KF SPINACH		160 160 160 20 20 300 20 30 20 40	Monday Monday Monday Monday Monday Monday Tuesday Wednesday Wednesday Thursday Thursday Thursday Thursday Thursday	

Field Map

Below is a graphic representation of the fields and crop locations

	0-15	CC								
	0-14	Parsley, Onions, one bed sweet corn								
	0-13	Carrots, Cilantro, Dill, Beans								
	0-12	Peppers, HH Watermelon								
	0-11	Corn Basil								
	0-10	Fall Brassica, Chard, Scallion, Late Watermelon								
	0-9	Transitional - Cover Crop								
	O-8	Transitional - Cover Crop								
	0-7	Carrots, Parsnips, Beets								
	O-6	Baby Greens, Lettuce								
	O-5	Baby Greens, Lettuce								
	0-4	Fall Brassica, 1 bed beets								
	O-3	Cover Crop								
	0-2	Transitional - Cover Crop								
	0-1	Asparagas, Fall Sweet Corn and Zuchinni								
Roadway	0-1	Asparagas, Fail Sweet Corn and Zuchilini								
	C-15	Flowers								
	C-14	Cover Crop								
	C-13	Winter Squash								
	C-12	Cover Crop								
	C-11	Sweet Potatoes, Spring Beets								
	C-10	Flowers								
	C-9	Kuhar Cucurbits								
	C-8	Kuhar Brassica								
	C-7	Potato								
	C-6	Potato - 1 bed pumpkins								
	C-5	Cover Crop								
	C-4	Cover Crop								
	C-3	Cover Crop								
	C-2	Flowers								
	C-1	MOVEABLE HIGH TUNNEL								
	Demo	DEMO								

Farm Map

